

Safe Harbor



This presentation contains forward-looking statements concerning Atomera Incorporated (""Atomera," the "Company," "we," "us," and "our"). The words "believe," "may," "will," "potentially," "estimate," "continue," "anticipate," "intend," "could," "would," "project," "plan," "expect" and similar expressions that convey uncertainty of future events or outcomes are intended to identify forward-looking statements. These forward-looking statements are subject to a number of risks, uncertainties and assumptions, including those disclosed in the section "Risk Factors" included in our Annual Report on Form 10-K filed with the SEC on February 15, 2023 (the "Annual Report"). In light of these risks, uncertainties and assumptions, the forward-looking events and circumstances discussed in this presentation may not occur and actual results could differ materially and adversely from those anticipated or implied in our forward-looking statements. You should not rely upon forward-looking statements as predictions of future events. Although we believe that the expectations reflected in our forward-looking statements are reasonable, we cannot guarantee that the future results, levels of activity, performance or events and circumstances described in the forward-looking statements will be achieved or occur.

This presentation contains only basic information concerning Atomera. The Company's filings with the Securities Exchange Commission, including the Annual Report, include more information about factors that could affect the Company's operating and financial results. We assume no obligation to update information contained in this presentation. Although this presentation may remain available on the Company's website or elsewhere, its continued availability does not indicate that we are reaffirming or confirming any of the information contained herein.

Mears Silicon Technology (MST®)

Quantum Engineered Materials



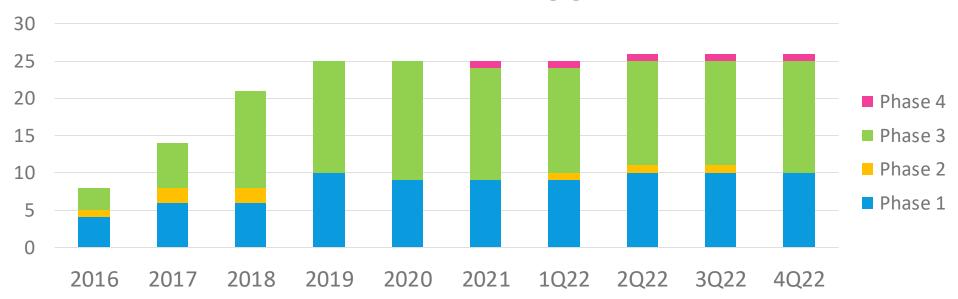
Transistor enhancement High Leverage IP technology for the **Licensing Business** \$550B semiconductor Model market Top Tier Strong, Growing and Management Team Defensible Patent Portfolio

Customer Pipeline



| | | Customer Wafer Manufacturing | | | | | | | | |
|-------|-------------|------------------------------|----------------------|--------------------------|------------------|---------------|--|--|--|--|
| | | Ato | mera MST® Deposition | Customer MST® Deposition | | | | | | |
| Phase | 1. Planning | 2. Setup | 3. Integration | 4. Installation | 5. Qualification | 6. Production | | | | |

Number of Customer Engagements



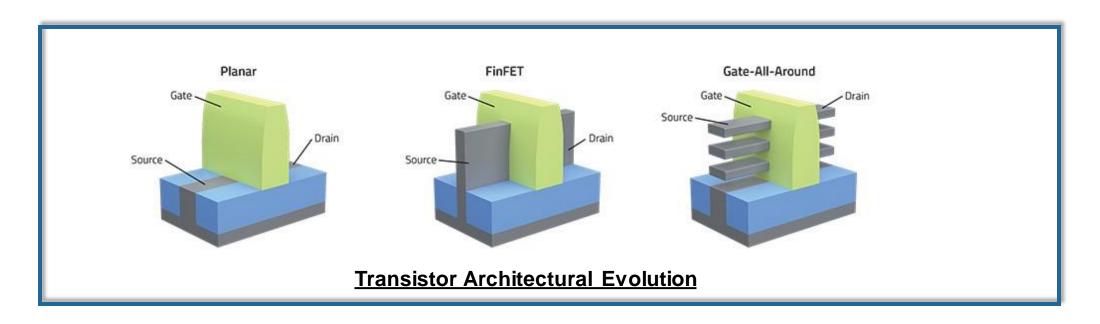
- 20 customers, 26 engagements
- Working with 50% of the world's top semiconductor makers*

- 10 of the top 20 (ICInsights, McClean Report 2022)
- ^ End of year engagement count

MST: Solving GAA Transistor Challenges

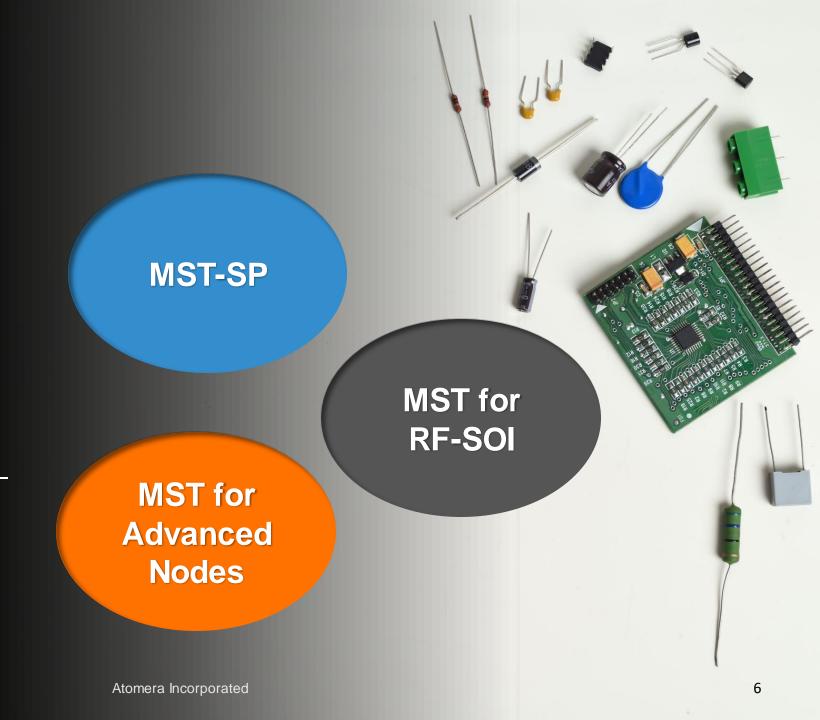


- ► Blocks source/drain dopant diffusion
- Provides enhanced punch-through stop layer between source and drain
- ► Lowers contact resistance
- Reduces HKMG stack height
- ► Improves carrier mobility, gate leakage



MST technology focus areas

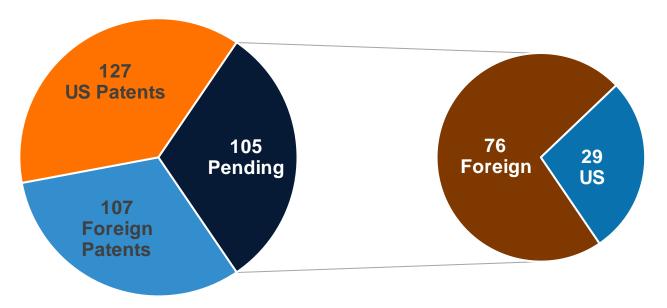




Strong and Growing IP Portfolio



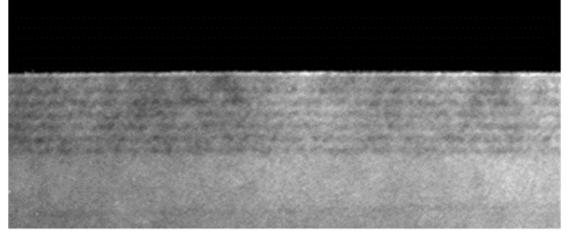
339 Patents Granted and Pending



Core MST Method and Device MST Enabled Devices/Architecture Next-Gen Architectures using MST

Discoverable

These distinctive layers are visible on products using MST



Extensive know-how
Extends life and value of patents





| Income Statement | | Year Ended | | | Three Months Ended | | | | | | |
|--|----|------------|----|------------|---------------------------|----------|----|---------|----|----------|--|
| (\$ in thousands, except per-share data) | | 2/31/2022 | | 12/31/2021 | 12 | /31/2022 | 9/ | 30/2022 | 12 | /31/2021 | |
| REVENUE | | 382 | \$ | 400 | \$ | 5 | \$ | 2 | \$ | - | |
| Gross Profit | | 301 | | 400 | | 5 | | 2 | | - | |
| OPERATING EXPENSES | | | | | | | | | | | |
| Research & Development | | 10,038 | | 8,779 | | 2,523 | | 2,743 | | 2,249 | |
| General and Administration | | 6,441 | | 6,164 | | 1,559 | | 1,567 | | 1,508 | |
| Selling and Marketing | | 1,348 | | 986 | | 329 | | 347 | | 316 | |
| TOTAL OPERATING EXPENSES | | 17,827 | | 15,929 | | 4,411 | | 4,657 | | 4,073 | |
| OPERATING LOSS | | (17,526) | | (15,529) | | (4,406) | | (4,655) | | (4,073) | |
| Other Income (Expense) | | 85 | | (119) | | 134 | | 53 | | (74) | |
| Provision for income tax | | - | | (66) | | - | | - | | (18) | |
| NET LOSS | \$ | (17,441) | \$ | (15,714) | \$ | (4,272) | \$ | (4,602) | \$ | (4,165) | |
| Net Loss Per Share | \$ | (0.75) | \$ | (0.70) | \$ | (0.18) | \$ | (0.20) | \$ | (0.18) | |
| Weighted average shares outstanding | | 23,157 | | 22,492 | | 23,538 | | 23,294 | | 22,751 | |
| ADJUSTED EBITDA (NON-GAAP) | \$ | (14,082) | \$ | (12,489) | \$ | (3,494) | \$ | (3,747) | \$ | (3,359) | |
| ADJUSTED EBITDA PER SHARE | \$ | (0.61) | \$ | (0.56) | \$ | (0.15) | \$ | (0.16) | \$ | (0.15) | |
| Balance Sheet Information | | | | | | | | | | | |
| Cash | \$ | 21,184 | \$ | 28,699 | \$ | 21,184 | \$ | 23,287 | \$ | 28,699 | |
| Debt | | - | | - | | - | | - | | - | |

Mission Statement

We collaborate with customers to improve their products,

through integration of MST,

so that both companies benefit financially



